

Daily Derivatives & Market Report

CONTENTS

Page No.	Particulars
2	Market Summary
3	Nifty Futures – Derivatives Snap
4	Bank Nifty Futures – Derivatives Snap
5	Activity in Nifty Options
6	What do Nifty Technical suggest
7	Derivative Analysis
8	Disclaimer

Index Trend Analysis

Pivot(Daily)	Close	S2	S1	Pivot	R1	R2	Daily	Weekly	Monthly
Nifty	10682	10606	10644	10670	10708	10734	Neutral	Neutral	Neutral
Sensex	35457	35221	35339	35442	35561	35664	Neutral	Neutral	Neutral
Nifty Futures	10690	10605	10648	10678	10721	10751	Neutral	Neutral	Neutral
Bank Nifty	26246	26023	26134	26234	26345	26444	Buy	Neutral	Neutral
CNX IT	14473	14297	14385	14445	14533	14593	Neutral	Neutral	Buy
CNX Midcap	17508	17307	17408	17520	17620	17733	Buy	Neutral	Neutral
CNX Small Cap	6247	6189	6218	6259	6288	6328	Neutral	Neutral	Neutral



Market Summary

Domestic Indices	Close	Points	% Chg
SENSEX	35457.2	196.6	0.6
NIFTY	10682.2	65.5	0.6
MIDCAP	14997.8	5.3	0.0
SMLCAP	14485.9	-62.2	-0.4
BSEFMC	11339.3	52.9	0.5
AUTO	20516.5	-10.2	-0.1
POWER	1964.5	4.9	0.3
REALTY	1728.1	3.4	0.2
BSE IT	14019.4	43.0	0.3
BANKEX	29519.4	-11.4	0.0
OILGAS	13629.0	-68.3	-0.5
METAL	12567.1	-202.5	-1.6

Currency Futures	Close	Pre. Pts	% Chg
28-Nov-18 EUR-INR	81.65	81.58	0.08
28-Nov-18 USD-INR	72.02	72.04	-0.03
28-Nov-18 GBP-INR	92.33	92.29	0.05
28-Nov-18 JPY-INR	63.63	63.53	0.17

Advance/ Decline	Adv	Dec	Un Ch.
NSE	741	1039	115
BSE	1113	1530	141

FII/DII Capital Mkt*	Buy	Sell	Net
FII	5637	4793	844
DII	3866	4238	(372)

*NOTE: - FII AND DII data figure is provisional

Market Commentary

Key Indian equity indices ended the last trading day of week with decent gains, tracking firm global cues. The markets made a positive opening, as India's exports rose by 17.86% to \$26.98 billion in October 2018 as compared to \$22.89 Billion in October 2017. Exports bounced back in October to high double-digit figures after the mild contraction in September as engineering goods, pharmaceutical and chemical shipments picked up the pace. During the April-October period of the current financial year, exports grew by 13.27% to \$191 billion. Optimism also spread on the street, with Fitch indicating that India's strong growth outlook continues to stand out among peers and upgraded its real GDP growth forecast at 7.8% for the current financial year ending March 2019 (2018-19) from 7.3% forecasted earlier in April this year. Market sentiments also got boosted with a private report stating that with bilateral trade between India and the South American country Peru touching an all-time high of \$1.60 billion, the next round of talks for the free trade agreement (FTA) between the two countries is scheduled to take place next month.

In the second half of the session, rally continued on the street, supported by Commerce and Industry Minister Suresh Prabhu's statement that huge opportunities exist for startups in agri sector to promote the growth of the segment. He also said that innovation in agri sector was important for reducing wastage, increase production, and cutting fertiliser use to enhance soil fertility.

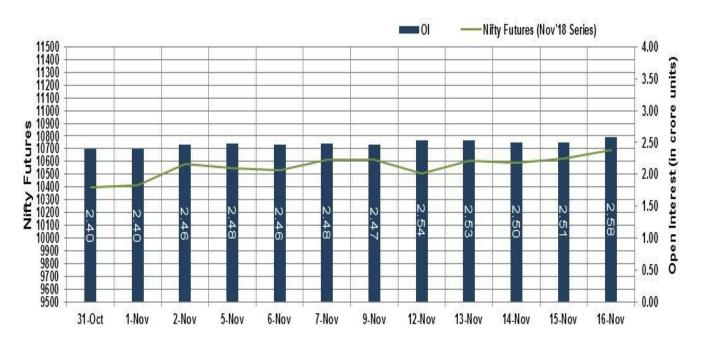
Market Turnover & FII Derivative Data

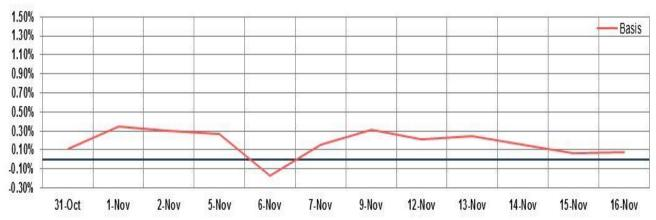
Market TO	Current	Previous	Net%
BSE CASH	3322	2955	12
NSE CASH	34985	31607	11
NSE FO	582156	1560701	(63)

FII Derivatives	Buy	Sell	Net
Ind. Futures	2962	2799	163
Ind. Options	71377	71706	(329)
Stk. Futures	13405	13848	(444)
Stk. Options	8830	9057	(226)



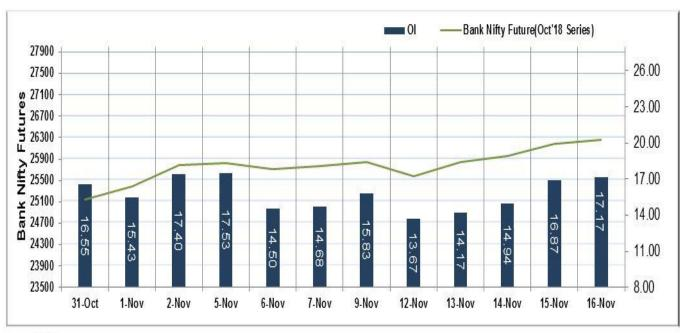
Nifty Futures

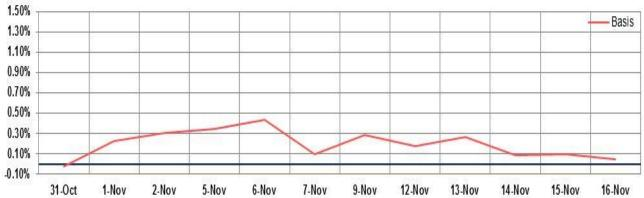






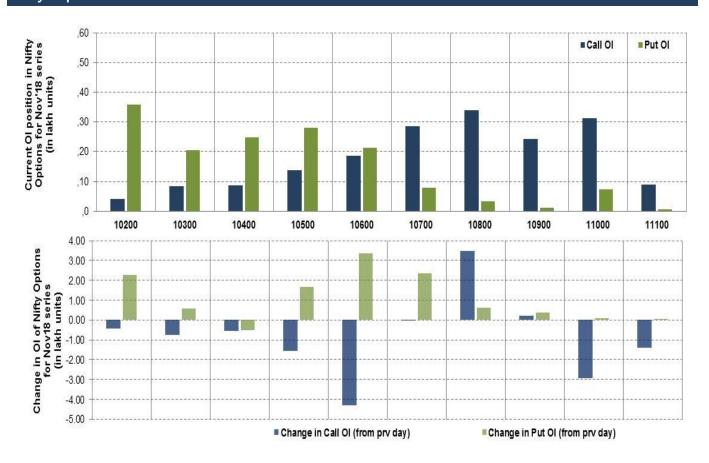
Bank Nifty Futures







Nifty Options



Note – Change in OI of Nifty Options refers to change from previous trading day Source-NSE, SIHL Derivatives Research (Institutional Equities)

- → Among Nifty calls 10,800 SP from the Nov month expiry was the most active call with an addition of 0.34 million in open interest.
- → Among Nifty puts, 10,200 SP from the Nov month expiry was the most active put with an addition of 0.22 million open interests.
- \rightarrow The maximum OI outstanding for Calls was at 10,800 SP (3.40mn) and that for Puts was at 10,200 SP (3.58mn)



Nifty Technical & Indices Levels



Nifty Cash prices have settled at 10682.20 up by 0.62 percent from the previous close. On the upper side it has resistance of 10750 and 10800 levels, while lower side it has support of 10600 and 10550 levels. Intraday traders should be cautious and take position accordingly.



Fresh Longs ↑ Open Interest ↑ Pr					
Script	Prev. OI	Cur. OI	% Chg. OI	LTP	Price % Chg
SREINFRA	11,179,000	13,629,000	21.92	35.00	0.72
AJANTPHARM	609,500	734,500	20.51	1121.55	3.06
CANBK	10,244,000	11,492,000	12.18	264.35	3.00
SIEMENS	1,786,000	1,977,500	10.72	977.50	4.46
Short-Covering ↓ Open Interest	Price				
Script	Prev. OI	Cur. OI	% Chg. OI	LTP	Price % Chg
JETAIRWAYS	5,149,200	4,804,800	-6.69	323.10	4.38
CIPLA	10,529,000	9,775,000	-7.16	532.10	2.01
NESTLEIND	327,550	302,850	-7.54	10688.55	1.97
DIVISLAB	2,966,800	2,731,600	-7.93	1554.05	1.34
Fresh Shorts ↑ Open Interest ↓ P	rice				
Script	Prev. OI	Cur. OI	% Chg. OI	LTP	Price % Chg
TATAELXSI	1,415,600	1,632,800	15.34	965.10	-3.64
REPCOHOME	535,500	591,300	10.42	392.65	-3.63
IBULHSGFIN	17,173,500	18,779,000	9.35	767.50	-4.98
NMDC	17,736,000	19,290,000	8.76	101.25	-5.68
Long Unwinding ◆ Open Interest	→ Price				
Script	Prev. OI	Cur. OI	% Chg. OI	LTP	Price % Chg
BEML	1,555,000	1,459,000	-6.17	701.05	-3.72
PFC	28,350,000	26,556,000	-6.33	101.60	-5.75
UJJIVAN	4,590,400	4,270,400	-6.97	230.45	-1.92
MRPL	4,099,500	3,798,000	-7.35	80.80	-0.74



Disclaimer:

The Information provided by SMS or in newsletter or in any document has been prepared by Shah Investor's Home Ltd (SIHL). The Information provided by SMS or in newsletter does not constitute an offer or solicitation for the purchase or sale of any financial instrument or as an official confirmation of any transaction. The information contained herein is from publicly available data or other sources believed to be reliable, but we do not represent that it is accurate or complete and it should not be relied on as such. SIHL or any of its affiliates/ group companies shall not be in any way responsible for any loss or damage that may arise to any person from any inadvertent error in the information contained in this report or SMS. This Information provided by SMS, reports or in newsletter is provided for assistance only and is not intended to be and must not alone be taken as the basis for an investment decision. The user assumes the entire risk of any use made of this information. Each recipient of this Information provided by SMS, report or in newsletter should make such investigation as it deems necessary to arrive at an independent evaluation of an investment in the securities of companies referred to in this information provided by SMS, report or in newsletter (including the merits and risks involved), and should consult his own advisors to determine the merits and risks of such investment. The investment discussed or views expressed may not be suitable for all investors. This information is strictly confidential and is being furnished to you solely for your information.

The information should not be reproduced or redistributed or passed on directly or indirectly in any form to any other person or published, copied, in whole or in part, for any purpose. The information provided by report or SMS is not directed or intended for distribution to, or use by, any person or entity who is a citizen or resident of or located in any locality, state, country or other jurisdiction, where such distribution, publication, availability or use would be contrary to law, regulation or which would subject SIHL and affiliates/ group companies to any registration or licensing requirements within such jurisdiction. The distribution of this Information provided by SMS or in newsletter in certain jurisdictions may be restricted by law, and persons in whose possession this Information provided by SMS or in newsletter comes, should inform themselves about and observe, any such restrictions. The information given or Information provided by SMS, report or in newsletter is as of the date of the issue date of report or the date on which SMS provided and there can be no assurance that future results or events will be consistent with this information. This information is subject to change without any prior notice. SIHL reserves the right to make modifications and alterations to this statement as may be required from time to time. However, SIHL is under no obligation to update or keep the information current.

Nevertheless, SIHL is committed to providing independent and transparent recommendation to its client and would be happy to provide any information in response to specific client queries. Neither SIHL nor any of its affiliates, group companies, directors, employees, agents or representatives shall be liable for any damages whether direct, indirect, special or consequential including lost revenue or lost profits that may arise from or in connection with the use of the information. Past performance is not necessarily a guide to future performance. The disclosures of interest statements incorporated in the Information provided by SMS, report or in newsletter are provided solely to enhance the transparency and should not be treated as endorsement of the views expressed in the report. The analyst for this report certifies that all of the views expressed in this report accurately reflect his or her personal views about the subject company or companies and its or their securities, and no part of his or her compensation was, is or will be, directly or indirectly related to specific recommendations or views expressed in this report.

About Us:

Shah Investor's Home Ltd (SIHL) is an ISO 9001:2008 Certified financial Services Company established in 1994 at Ahmadabad, Gujarat. Customer satisfaction is guaranteed through our diversified product portfolio, professional management and customer first attitude. SIHL was the first broking house in Gujarat with membership in National Securities Depository Ltd (NSDL) and was the first broking name providing services in NSE F&O in Ahmedabad. Today, SIHL ranks among the top most players in Gujarat in retail stock broking area with 45 branches, 350 franchisee across India and providing service to more than 1.25.000 clients.